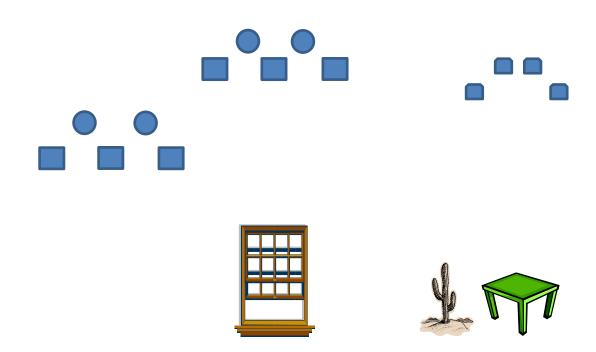
2 Pistols 5 rds each holstered Rifle 10 Rds – Staged and re-staged safely Shotgun 4 Rds – Staged and re-staged safely



Shooter starts at either pistol or shotgun, hands at sides not touching guns/ammo ATB

Pistols: From left of Window

In any order for a total of 10 rds, Double tap all square targets, and single tap each round targets.

Re-holster

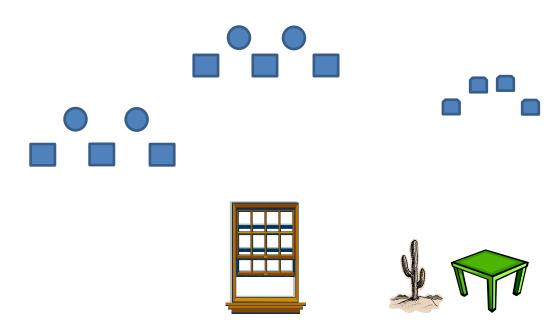
Rifle: From Window.

In any order for a total of 10 rds, Double tap all square targets, and single tap each round targets.

Re-stage rifle safely.

Shotgun: From the right of the cactus
Shoot the poppers, PMF

2 Pistols 5 rds each holstered Rifle 10 Rds – Staged and re-staged safely Shotgun 4 Rds – Staged and re-staged safely



Shooter starts at Either Shotgun or Pistol hands at sides not touching guns or ammo. ATB

1st Pistol: From Left of the Window

Starting on the center target (Square); double tap the center square, single tap each round, then single tap the center square.

Re-holster

2nd Pistol: From the Left of Window

Starting on the center target (Square); double tap the center square, single tap each outside square, then single tap the center square.

Rifle: From the right side of horse and left of the cactus

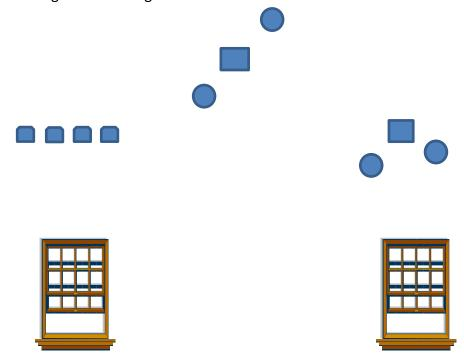
Starting on the center target (Square); double tap the center square, single tap each round, then single tap the center square; then double tap the center square, single tap each outside square, then single tap the center square.

Re-stage rifle safely.

Shotgun: From the right of the cactus
Shoot the poppers, PMF

Stage 3

2 Pistols 5 rds each holstered Rifle 10 Rds – Staged and re-staged in a window Shotgun 4 Rds – Staged and re-staged in a window



Shooter starts hands on side frame either window with shotgun or pistol; shoot either shogun/rifle/pistol or pistol/rifle/shotgun
ATB:

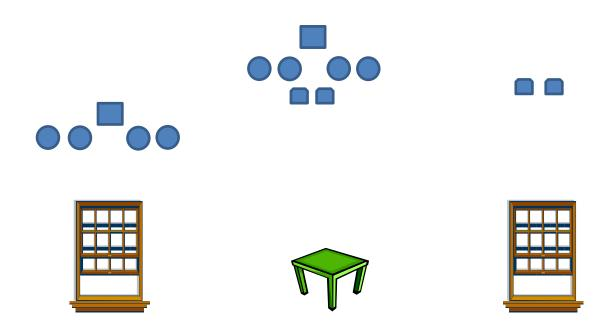
Shotgun: From Left window Shoot poppers, PMF Re-stage shotgun safely

Rifle: From center, in any order, single tap each round target twice (no double taps) and triple tap Square target twice (consecutive triple taps OK)
Re-stage rifle safely.

Pistols: From right window. In any order, single tap each round target twice (no double taps) and triple tap Square target twice (consecutive triple taps OK)

Re-holster

2 Pistols 5 rds each holstered Rifle 10 Rds – Staged and re-staged safely Shotgun 4 Rds – Staged and re-staged safely



Shooter starts at Pistol or Shotgun, hands on hat. ATB:

1st Pistol: From the Left Window or left of box, shoot 1 rd on center target, then double tap either 2 each left side or right side targets. Re-Holster

2nd Pistol: From the left window or left of box, shoot 1 rd on center target, then double tap the opposite side 2 each targets that you shot on the first pistol. Re-holster then

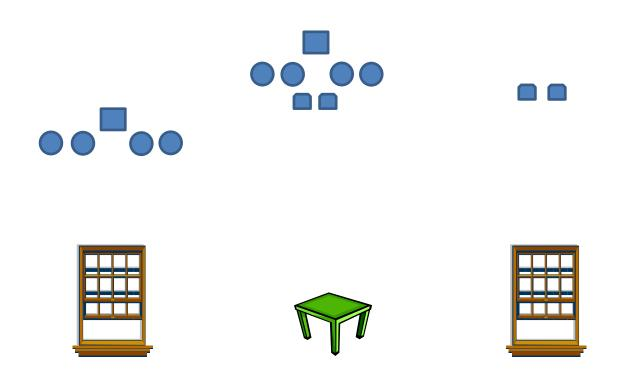
Rifle: From Center Table, shoot 1 rd on center target, then double tap either 2 each left side or right side targets; then shoot 1 rd on center target, then double tap the opposite side 2 each targets that you shot on the first 5 rounds.

Re-stage rifle safely.

then

Shotgun: Shoot 2 poppers from Center Table, and 2 poppers from right window in any order. PMF

2 Pistols 5 rds each holstered Rifle 10 Rds – Staged and re-staged safely Shotgun 4 Rds – Staged and re-staged safely



Shooter starts at Center Table with rifle staged, Both hands on table. ATB:

Rifle: From Center Table, in any order, 1 rnd on each outside target, 2 rnds on each inside target, and 4 rnds on center target.

Re-stage rifle safely.

Then Shooters choice, Shotgun or Pistol (and shotgun may be split)

Shotgun: Shoot 2 poppers from Center Table, and 2 poppers from right window. Restage shotgun safely.

Pistols: From Left Window or left of Box, In any order, 1 rnd on each outside target, 2 rnds on each inside target, and 4 rnds on center target. Re-holster

Stage 1 & 2

Bases: 11

Uprights: 2 Tall Blue

8 white

Targets: 4 18" Round

8 18" Square

4 Poppers

Props: 1 Window, Cactii, Table

Stage 3:

Bases: 6

Uprights: 2 Tall Blue

2 white

2 Red

Targets: 2 18" Round

2 15" Round

2 18" Square

4 Poppers

Props: 2 Windows

Stage 4 & 5

Bases: 10

Uprights: 2 Tall Blue

8 white

Targets: 8 18" Round

2 18" Square

4 Poppers

Props: Table, 2 windows