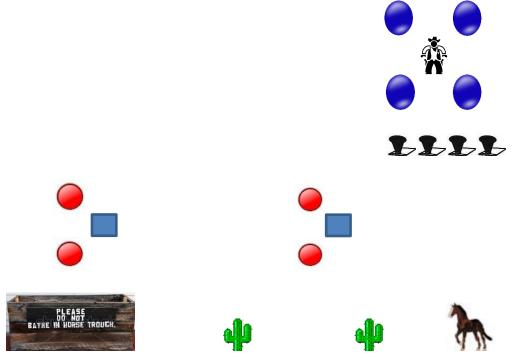
Well it is the new year! Hell, I was just getting used to the old year! Lets see what kind of resolutions can we make for this new year.

Perhaps you should resolve not to shoot hooligans that try to rob you.

Nah, where would the fun be in that. Look, here are some now, may be a new year but it has the same ole shenanigans!

- 10 pistol, holstered
- 10 rifle, staged on horse
- 4 shotgun, staged on horse



Shooter starts in front of horse trough.

Line, "Happy new year". ATB,

1st Pistol: Single tap 1 vertical target (either top <u>or</u> bottom), then double tap right target, then single tap **each** vertical target (top <u>and</u> bottom). (1-2-1-1 sequence)

Re-holster. Move to the right between the cacti and with second pistol,

2nd Pistol: Single tap 1 vertical target (either top <u>or</u> bottom), then double tap right target, then single tap **each** vertical target (top <u>and</u> bottom). (1-2-1-1 sequence) Re-holster. Move to horse.

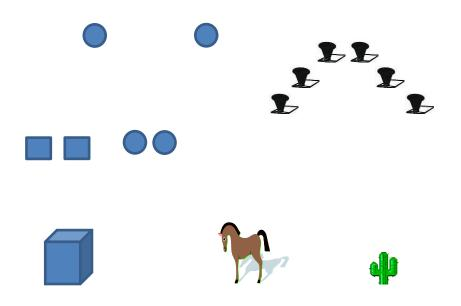
Rifle: Single tap 1 <u>LEFT SIDE</u> vertical target (either top <u>or</u> bottom), then double tap Center target, then single tap **each** <u>LEFT SIDE</u> vertical target (top <u>and</u> bottom). (1-2-1-1 sequence) then,

Single tap 1 <u>RIGHT SIDE</u> vertical target (either top <u>or</u> bottom), then double tap Center target, then single tap **each** <u>RIGHT SIDE</u> vertical target (top <u>and</u> bottom). (1-2-1-1 sequence)

Shotgun: Shoot shotgun poppers. PMF.

On the outskirts of town you chance to meet a band of con-artists that want to con you out of your gold. Perhaps your resolution can be a better understanding as to why these guys want to take your money. Nope, you don't like them anyway so why not just shoot 'em.

2 pistols: 5 rds each holstered & re-holstered Rifle: 10 rds, staged & restaged safely Shotgun: 6 rds, Staged and restaged safely



Procedure:

Hands not touching guns, or ammo, start at any position Line: "Don't piss down my back and tell me its raining!"

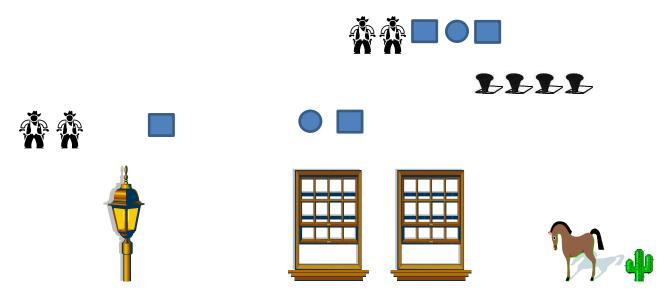
Pistols: From behind box (as long as muzzles are at or over the shooting line); Continuous Nevada sweep 4 pistol targets from either direction for 10 rounds. Re-holster

Rifle: From Left of horse. Continuous Nevada sweep 4 targets in front of horse from either direction for 10 rounds.

Shotgun: From right side of the horse, Shoot poppers in any order, PMF

Well you have reached the town, time to find a place to cash in this gold and get a drink. Perhaps a good resolution would be to be more trusting of the nefarious looking band approaching you from across the street. And, maybe not.

2 Pistols 5 rds each holstered Rifle 10 Rds – Staged and re-staged safely Shotgun 4 Rds – Staged and re-staged safely



Shooter starts either Pistol position, or shotgun position; hands at sides.

Start Line: "You can trust a dead man"

ATB

1st Pistol: In any order; Shooting left of the lamppost, Shoot cowboys 1 time each, and shooting right of the lamppost shoot the square 3 times

Re-Holster. Note: In the right position movement is not required, however if you move with your pistols, make sure they are NOT in a condition ready to fire.

Move to left window.

2nd Pistol: In any order; Shoot the round target 2 times, and square target 3 times. Re-holster

Move to right window

Rifle: In any order shoot cowboys 1 time each, the round 2 times, and each square 3 times each. Re-stage rifle safely.

Move to right side of window, between window and horse.

Shotgun: In Any Order, shoot poppers, PMF.

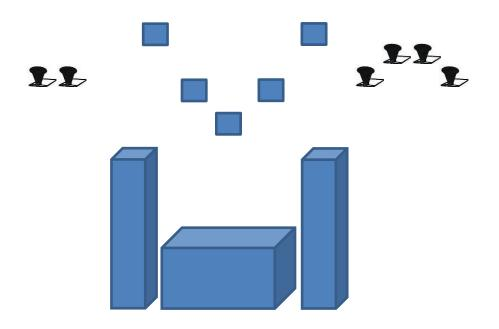
Re-Stage Shotgun Safely

Well you made it this far, no holes in you yet, that always a good start for the year. Perhaps a resolution should be to quit drinking! Oh, HELL NO!

Pistols 10 rounds, holstered

Rifle 10 rounds, staged and re-stage safely

Shotgun 6 rounds, staged and re-stage safely



Shooter starts from center of Bar with both hands on Bar Any gun at any time Line: "Make mine a double" ATB Pistols: From center of Bar; Double Tap targets as follows: Center target, either inside target,

the center target, the other inside target (opposite side) and then the center target. Re-Holster

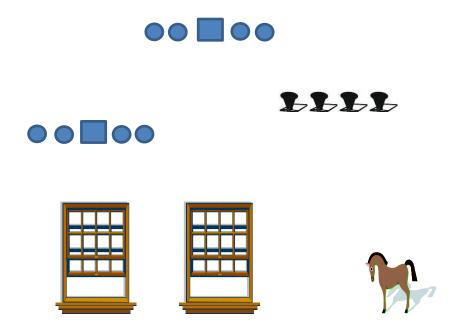
Rifle: From center of Bar; Double Tap targets as follows: Center target, either outside target, the center target, the other outside target (opposite side) and then the center target.

Shotgun: In any order, From left side of obstacle shoot 2 poppers on the left, and from right side of opposite obstacle, shoot the 4 poppers, in any order; PMF. Remember to move with shotgun <u>NOT</u> in a condition ready to fire.

After a few drinks you mosey on over to Velvets Palace. Perhaps a good resolution would be to give up wayward women.

No, that won't work, stupid suggestion, forget I even mentioned it. Just pick one out.

2 Pistols 5 rds each holstered Rifle 10 Rds – Staged and re-staged safely Shotgun 4 Rds – Staged and re-staged safely



Shooter starts right window hands on window frame.

Start Line: "Hmm, lets see"

ATB, with rifle

Rifle: From right window; double tap center target (R3), then single tap targets (in order) R2,R1,R2. Then double tap R3, then single tap targets (in order) R4,R5,R4.

Re-stage rifle safely. (Target placement R1 R2 R3 R4 R5)

Move to Left window

1st Pistol: From Left window; double tap center target (P3), then single tap targets (in order) P2,P1,P2.

Re-Holster (Target placement P1 P2 P3 P4 P5).

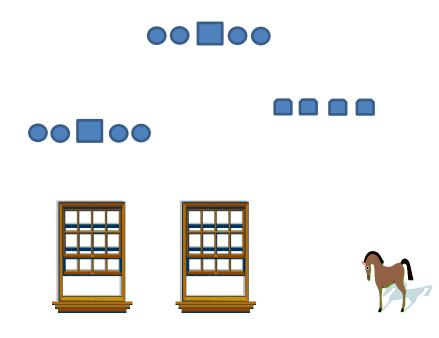
2nd Pistol: From Left window; Double tap center target P3, then single tap targets (in order) P4,P5,P4.

Re-Holster. (Target placement P1 P2 P3 P4 P5)

Shotgun: From in between window and horse, Shoot Poppers any order, PMF.

After review of all the potential resolutions, I think I have decided. To hell with the resolutions, I want to be the same ass that I was last year!

2 Pistols 5 rds each holstered Rifle 10 Rds – Staged and re-staged safely Shotgun 4 Rds – Staged and re-staged safely



Shooter starts either shotgun or pistol. (Pistol/rifle/shotgun or shotgun/rifle/pistol) Start Line: "Damn the resolutions!"

ATB,

Pistols: From Left window; triple tap center target (P3), then single tap the 4 targets any order and then triple tap the center target. Re-Holster

Rifle: From right window; triple tap center target (P3), then single tap the 4 targets any order and then triple tap the center target. Re-stage rifle safely.

Shotgun: From in between window and horse, Shoot Poppers any order, PMF.

Stage 1 Bases: 6 Uprights: 2 Doubles -- 2 White -- 4 circle Sam Targets: 4 18" Round 4 Tombstones 2 18" Squares 1 Circle Same center target 4 poppers Scenario: Horse Trough, 2 cactii, 1 Horse Stage 2 Bases: 7 Uprights: 4 white --- 2 Blue Targets: 4 18" Round 2 18 " Square 6 Poppers Scenario: Box Set, Horse, 1 cactii Stage 3 Bases: 11 Uprights: 5 white - 5 blue Targets: 4 18" Square 2 18" Round 4 Large cowboys 4 Poppers Scenarios: 2 window props, 1 Lamp post, 1 horse, 1 cactii Stage 4 Bases: 6 Uprights: 1 short red 2 white 2 blue Targets: 5 18" square 6 Poppers Scenario: Bar, and 2 tall obsticles (like tall box or Cowboy) Stage 5 & 6 Bases: 10

Uprights: 5 same size red -- 5 same size blue Targets: 8 18" Round 2 18" Square 4 Poppers Scenario: 2 Window props, 1 Horse