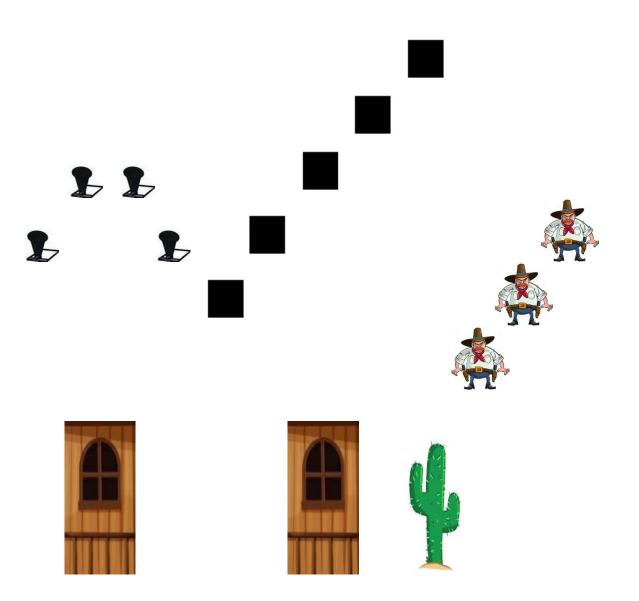
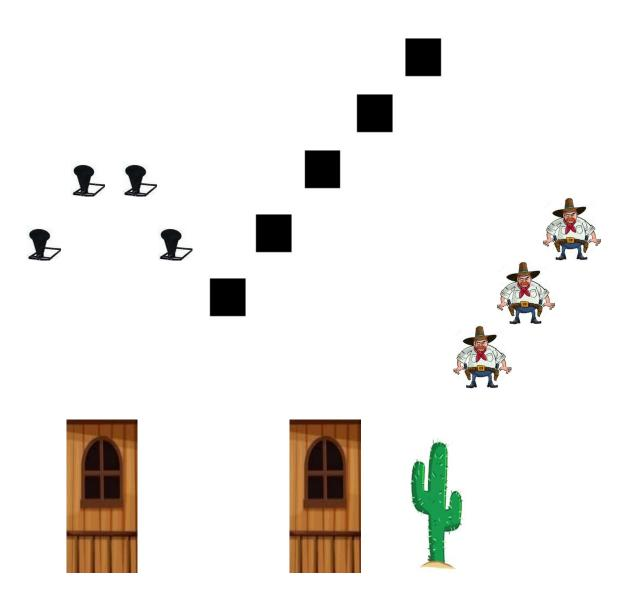
Pistols – 10 rds. holstered Rifle - 10 rds. in right window Shotgun - 4+ rds. in left window

Shooter starts in right window, hands on hat. The line is "**Trump wins, Trump wins!**" ATB with rifle engage rifle targets in this order. 2 rds. on the center target, 1 rd. on an inside target, 2 rds. on an outside target, single tap the three inside targets, with the last 2 rds. on the other end target. Restage rifle safely. Move to left window, with shotgun engage poppers. PMF. Restage shotgun safely. Move to the right side of cactus. With pistols engage targets with a double tap sweep starting on the center target. Holster pistols.



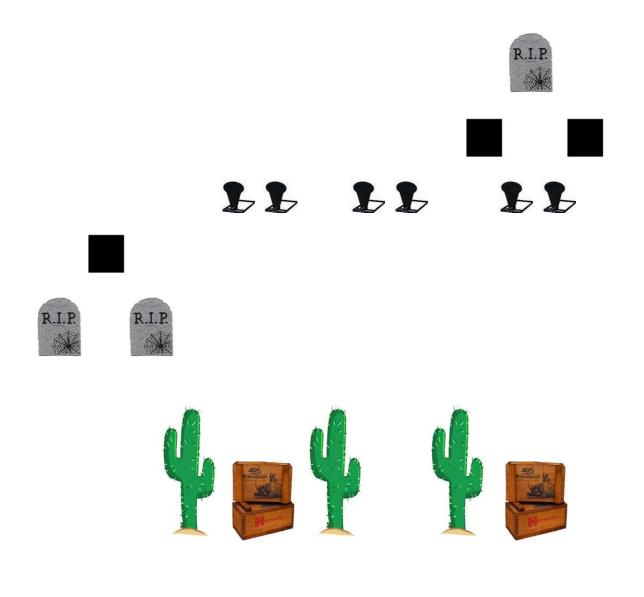
Pistols - 10 rds. holstered Rifle - 10 rds. in right window Shotgun - 4+ in left window

Shooter starts to the right of the cactus, hands at Texas surrender. The line is "**Hallelujah!**" ATB, with 1st pistol engage targets with 3rds. on the center target then 1 rd. each on the outside targets. Holster pistol. Move to right window. With rifle engage targets in this order. 3 rds. on the center target, 1 rd. each on all 4 outside targets, with last 3 rds. back on the center target. Restage rifle safely. Move back to right side of cactus. With 2nd pistol engage targets with the same sequence as the 1st pistol. Holster pistol. Move to left window. With shotgun engage poppers. PMF.



Pistols - 10 rds. holstered Rifle – 10 rds. on right ammo boxes Shotgun - 6+ on left ammo boxes

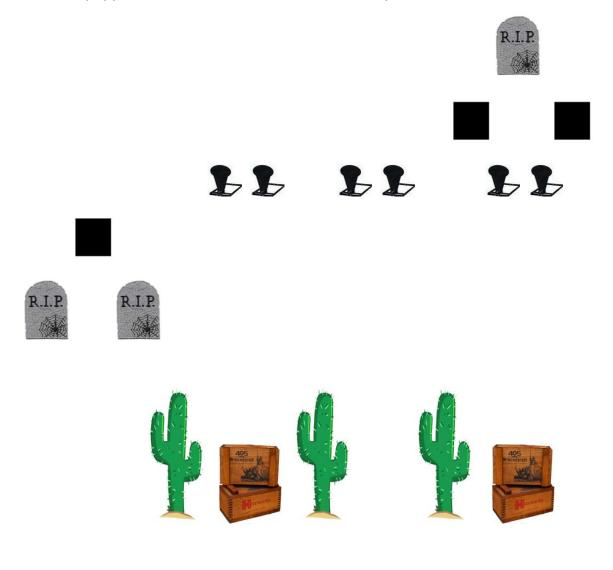
Shooter starts to the left of the left side cactus, hands at sides. The line is "**We have shocked the world!**" ATB engage pistol targets. With 1st pistol engage the two left targets alternating for 5 rds. starting on the bottom target. Holster pistol. With second pistol engage the two right side targets with the same sequence as the 1st pistol. Holster pistol. Move to left side ammo boxes. With shotgun engage all poppers from 3 shooting positions. Behind each set of ammo boxes and between them, restage shotgun safely. Remember to move with shotgun in a safe condition. From right set of ammo boxes, with rifle, engage the rifle targets with the same sequence as the pistols.



Pistols - 10 rds. holstered Rifle - 10 rds. on right ammo boxes Shotgun - 4+ in hand

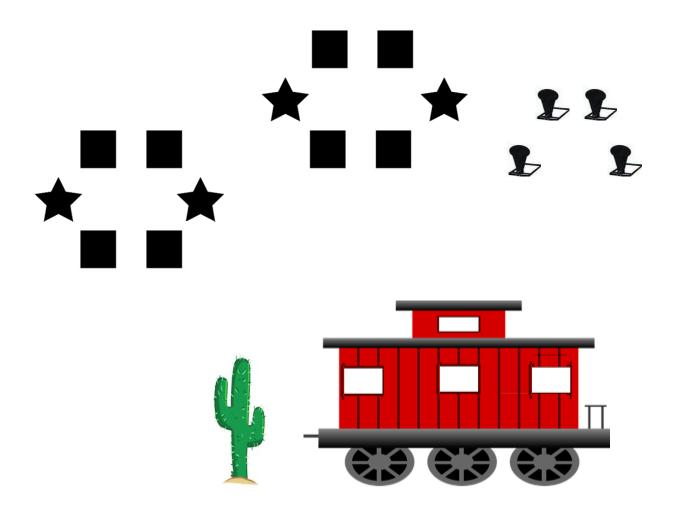
Shooter starts between ammo boxes, shotgun in hand. At the direction of the R.O. shooter will load 2 rds. then point shotgun downrange. The line is "**We are saved!**" ATB engage the two shotgun targets. PMF. With safe shotgun move to left side ammo boxes and engage poppers. PMF. Restage shotgun safely. Move to the left of the cactus. With pistols engage pistol targets double tapping in this order. Center, bottom, center, other bottom, center. Holster pistols. Move to right side ammo boxes. With rifle engage rifle targets with the same sequence as the pistols. NOTE, the two right side poppers are no shoot targets in this scenario (unless fun option is chosen below)

Fun Option: Shooter may stoke 4 at the start (instead of 2) and shoot 4 from the first position, however, shooter must then single load remaining 2 rounds at next position I/A/W scenario, and all 6 poppers must fall if shooter chooses this option.



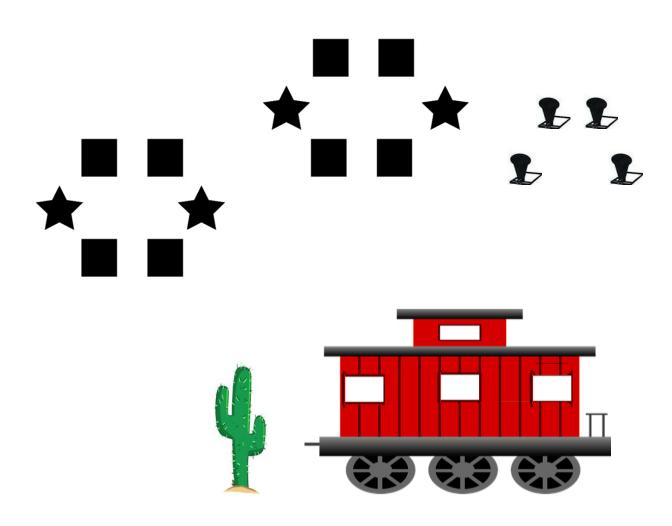
Pistols - 10 rds. holstered Rifle - 10 rds. on left shelf Shotgun - 4 + rds. on right shelf

Shooter starts to the left of the cactus, one hand pointed downrange the other at your side. The line is "Long live Donald Trump!" ATB, with pistols engage pistol targets, starting on either end. Double tap an outside target, single tap the two top targets, double tap the opposite outside target, single tap the bottom two targets, with last two rds. back on the original target. Holster pistols. Move to left shelf. With rifle engage targets with the same sequence as the pistols. Restage rifle safely. Move to right shelf and engage poppers. PMF.



Pistols - 10 rds. holstered Rifle - 10 rds. Port Arms Shotgun - 4+ rds. on right shelf

Shooter starts at the left shelf with rifle at Port Arms. The line is "**God Bless America**!" ATB with rifle double tap the four inside targets, then single tap the two outside targets. Restage rifle safely. Move to right side shelf. With shotgun engage poppers. PMF. Restage shotgun safely. Move to the left of the cactus. With pistols engage targets in the same fashion as the rifle.



Stages 1 & 2

Steel – 1 short red upright

- 2 red uprights
- 2 white uprights
- 2 blue uprights
- 1 tall blue upright
- 5 large squares
- 3 cowboys
- 4 poppers
- 9 bases

Stages 3 & 4

Steel – 4 red uprights

- 2 blue uprights
- 3 tombstones
- 3 large squares
- 6 poppers
- 9 bases

Stages 5 & 6

Steel – 4 double brown uprights

- 4 white uprights
- 8 large squares
- 4 poppers
- 4 stars
- 9 bases

Props – 2 facades 1 large cactus

Props – 2 small ammo boxes 2 large ammo boxes 3 large cacti

Props – 1 caboose 1 large cactus