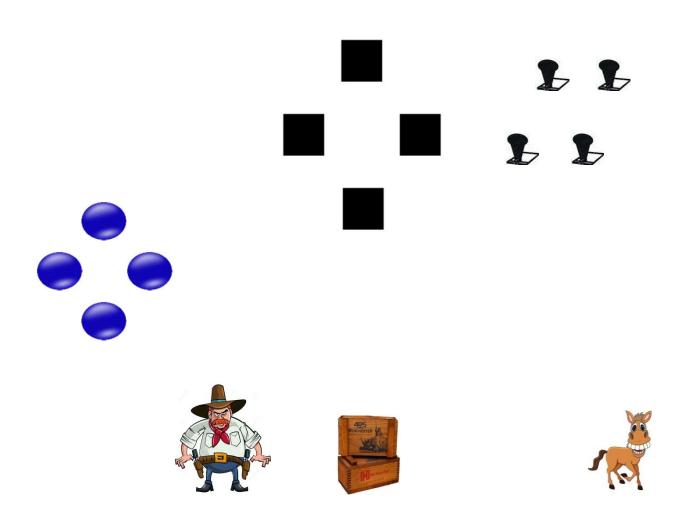
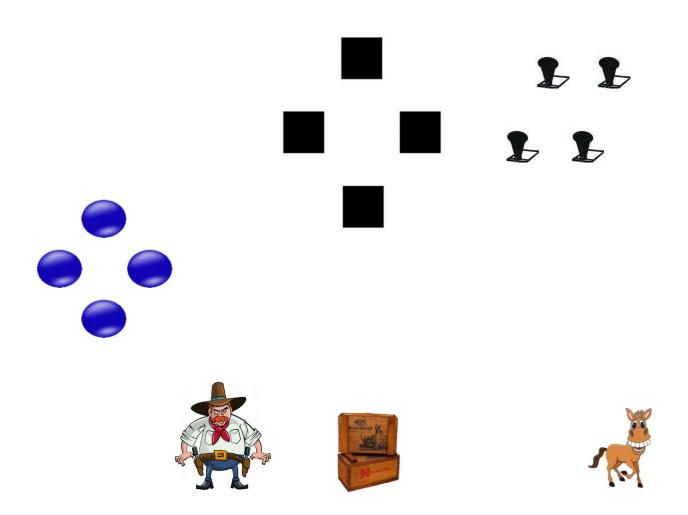
Pistols – 10 rds. holstered Rifle 10 rds. on ammo boxes Shotgun – 4+ on horse

Shooter starts behind ammo boxes arms folded. Say a line. ATB, with rifle engage targets with a modified double tap Nevada sweep from either direction. Shooter must engage all 4 targets. Restage rifle safely. Move to left of the cowboy. With Pistols repeat rifle instructions. Holster pistols. Move to horse. With shotgun engage poppers. PMF.



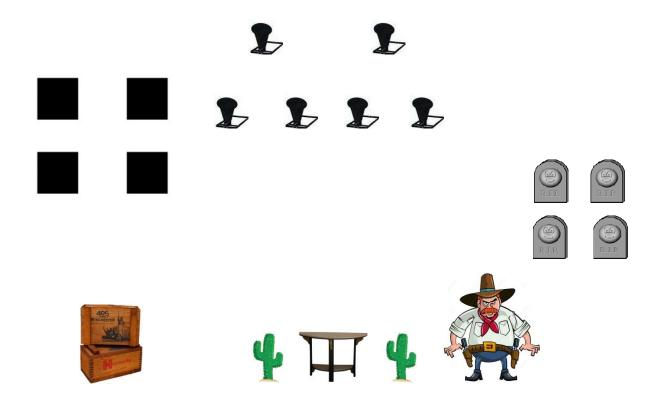
Pistols – 10 rds. holstered Rifle – 10 rds. on ammo boxes Shotgun 4+ in hand

Shooter starts beside horse, shotgun in hand. At direction of R.O. load 2 rds. And aim downrange. Say a line. ATB, engage poppers outside, outside, inside, inside. PMF. Restage shotgun safely. Move to ammo boxes. With rifle engage targets in this order 2 rds. on each vertical target, 2 rds. each on the outside targets, then 1 rd. each back on the vertical targets. Restage rifle safely. Move to the left of the cowboy. With pistols engage targets with the same sequence as the rifle. Holster pistols.



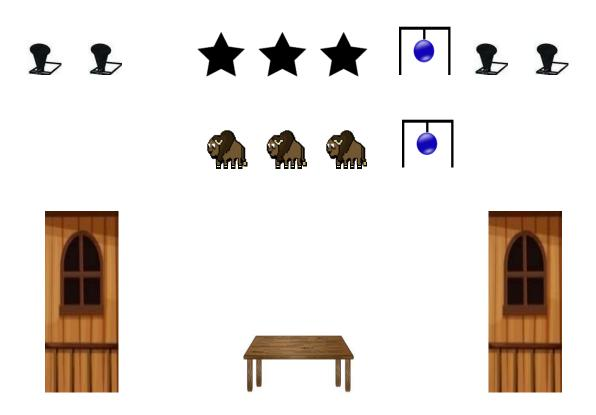
Pistols – 10 rds. holstered Rifle – 10 rds. on ammo boxes Shotgun – 6+ on table

Shooter starts behind table hands on hat. Standing erect. Say a line. ATB, with shotgun engage poppers. PMF. Restage shotgun safely. Move to either rifle or pistols. Engage targets 1 on 1, 2 on 2, 3 on 3, 4 on 4, clockwise or counterclockwise starting on any target. Move to opposite location and repeat instructions. Remember to move past the cowboy when engaging pistol targets. Restage rifle safely and holster pistols.



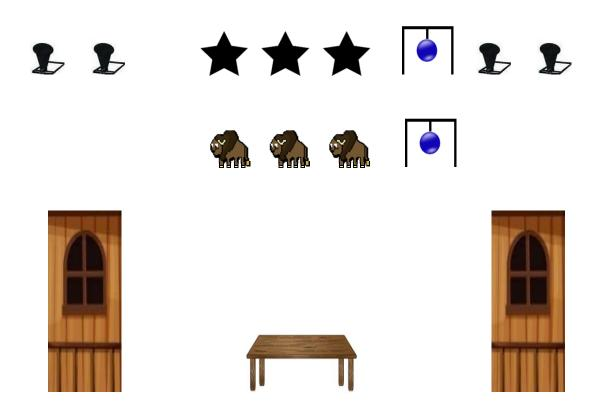
Pistol – 10 rds. holstered Rifle – 10 rds. on table Shotgun – 4+ at port Arms

Shooter starts in left window shotgun at Port Arms. Say a line. ATB, engage poppers. PMF. Move to right window and engage the poppers. PMF. Restage shotgun safely. Move to table. With rifle triple tap the stars with the last rd. on the furthest swinger. Restage rifle safely. With pistols engage the buffalos in the same fashion as the rifle using the closest swinger. Holster pistols.



Pistols - !0 rds. on table Rifle - 10 rds. on table Shotgun - 4+ in right or left window

Shooter starts behind table hands on hips. Standing erect. Say a line. ATB, with pistols engage the pistol targets with 3 single tap sweeps from the same direction with the last rd. on the swinger. Restage pistols safely. Move to window where shotgun is staged. Engage poppers. PMF. Move to opposite window and engage the remaining 2 poppers. PMF. Restage shotgun safely. Move back to table. With rifle engage rifle targets in the same fashion as the pistols.



## **Stages 1 & 2**

Steel – 2 brown double uprights

4 white uprights

6 bases

4 large circles

4 large squares

4 poppers

Props – 1 small ammo box

1 large ammo box

1 standup cowboy

1 horse

# Stage 3

Steel – 2 Circle Sam racks

4 bases for racks

4 large squares

4 tombstones

6 poppers

Props – 1 small ammo box

1 large ammo box

1 halfmoon table

2 small cacti

1 standup cowboy

### **Stages 4 & 5**

Steel – 3 blue uprights

3 red uprights

3 stars

3 buffalos

2 swingers

6 bases

4 poppers

Props – 2 facades

1 table