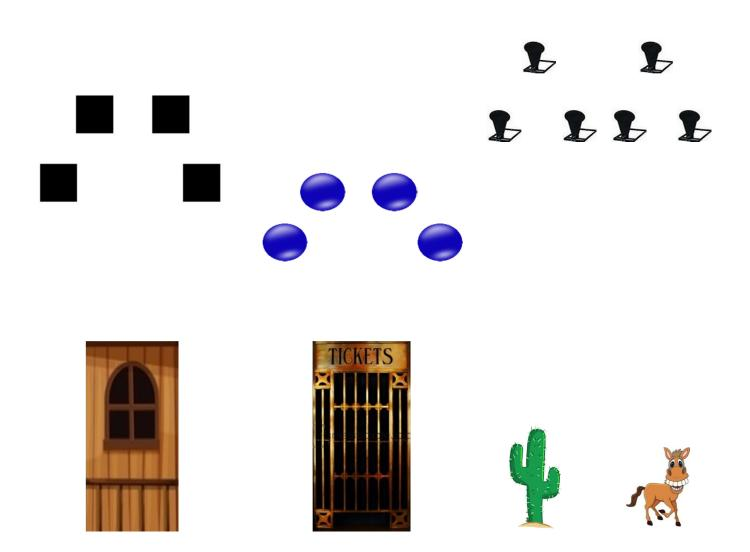

Pistols – 10 rds. holstered Rifle – 10 rds in left window Shotgun – 6+ on horse

Shooter starts in window, rifle at Port Arms. The line is, "Happy New Year!" ATB with rifle engage rifle targets with a continuous Nevada sweep for 10 rds., starting on either end. Restage rifle safely. Move to ticket window. With pistols engage pistol targets with the same sequence as the rifle. Holster pistols. Move to horse. Engage poppers. PMF.




Pistols – 10 rds. holstered Rifle – in right window Shotgun – 4+ on horse

Shooter starts standing to the left of the horse, shot gun in hand. At the direction of the R. O. load 2 rds. and point shotgun downrange. The line is, "Happy New Year!" ATB engage shotgun targets inside, inside, outside, outside. Restage shotgun safely. Move to right engine window. With rifle engage rifle targets with a 4,3,2,1 regressive sweep from either end. Restage rifle safely. Move to left window. With pistols engage pistol targets with the same sequence as the rifle. Holster pistols.



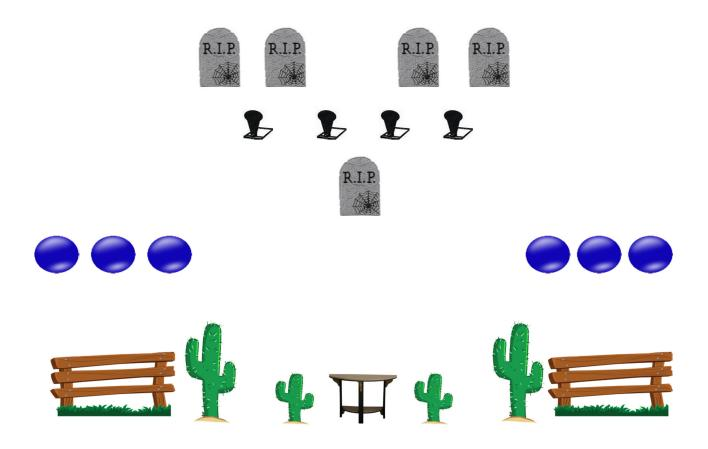
Pistols – 10 rds. holstered Rifle – 10 rds. in right window Shotgun – 4+ on horse

Shooter starts holding bell cord. Shooter initiates sequence by ringing bell and shouting "Happy New Year!" ATB move to left window. With 1st pistol engage pistol targets, starting to either end, with a 1,3,1 sweep. Holster pistol. With 2nd pistol engage targets with same sequence starting on the opposite target. Holster pistol. Move to right window. Engage rifle targets with the same sequence as the pistols. Restage rifle safely. Move to horse. Engage poppers. PMF.



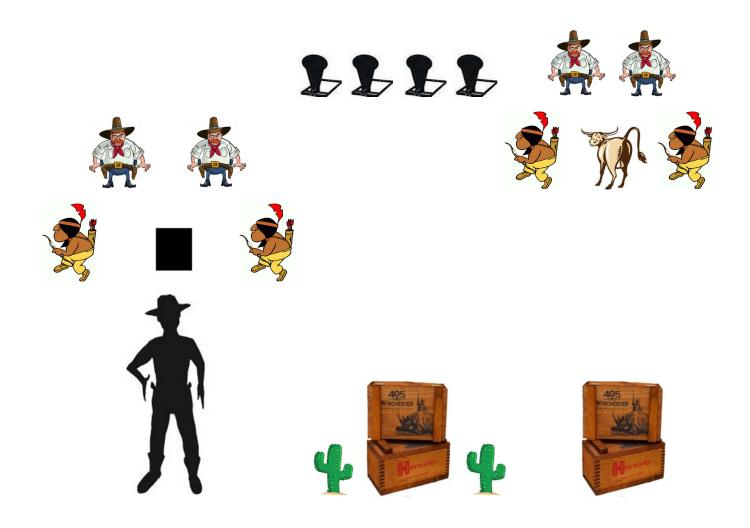
Pistols – 10 rds. holstered Rifle – 10 rds. + reload on table Shotgun – 4+ on table

Shooter starts at center of either corral fence, hands at Texas Surrender. The line is, "Happy New Year!" ATB with 1st pistol engage targets with a Nevada sweep. Holster pistol. Move to table. With rifle engage rifle targets double tapping the 4 upper targets then triple tap the middle target. Shooter may reload before, during, or at the end of the rifle sequence. Restage rifle safely. With shotgun engage poppers. PMF. Restage shotgun safely. Move to opposite corral fence, past the cactus. With 2nd pistol engage pistol targets with Nevada sweep. Holster pistol.



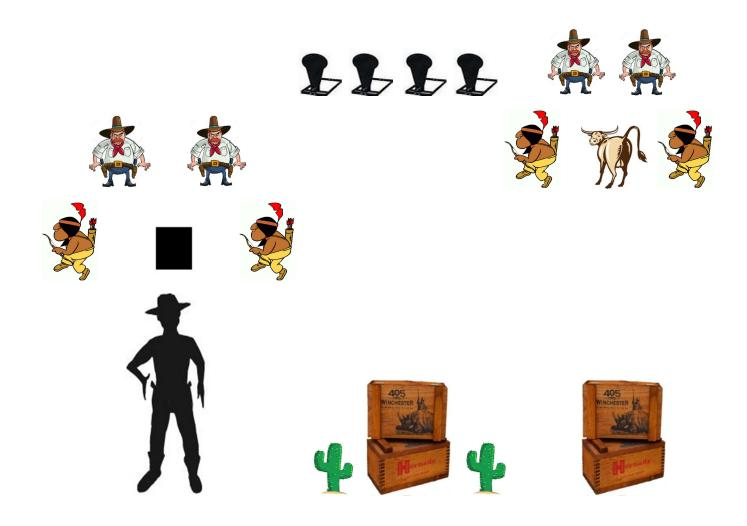
Pistols 10 rds. holstered Rifle – 10 rds. on right ammo boxes Shotgun – 4+ on left ammo boxes

Shooter starts behind left ammo boxes hands on ammo. The line is, "Happy New Year!" ATB with shotgun engage poppers. PMF. Move to the left side of the cowboy. With pistols engage the pistol targets with 3 rds. each on the upper targets then sweep the lower targets 1,2,1 from either direction. Holster pistols. Move to the right side ammo boxes and engage the rifle targets with the same sequence as the pistols.



Pistols 10 rds. holstered Rifle – 10 rds. on right ammo boxes Shotgun – 4+ on left ammo boxes

Shooter starts behind right side ammo boxes, hands on hat. The line is, you guessed it, "Happy New Year!" ATB with rifle engage the center target with a West Virginia sweep. Restage rifle safely. Move to left side ammo boxes. With shotgun engage poppers. PMF. Restage shotgun safely. Move to the left of the cowboy. With pistols engage center pistol target with the aforementioned West Virginia sweep. Holster pistol.



Steel – 2 blue uprights

4 white uprights

2 red uprights

9 bases

4 large squares

4 large circles

6 poppers

Props - 1 façade

1 ticket window

1 large cactus

1 horse

Stages 2 and 3

Steel – 2 white uprights

2 blue uprights

2 cowboys

2 buzzards

4 bases

4 poppers

Props – 1 steam engine

1 horse

Stage 4

Steel – 4 blue uprights

1 red upright

5 tombstones

6 large circles

4 poppers

15 bases

Props – 2 corral fences

1 half moon table

2 small cacti

2 large cacti

Stages 5 and 6

Steel – 2 white uprights

2 double brown uprights

3 red uprights

4 cowboys

4 Indians

1 large square and 1 bull butt

Props – 1 standup cowboy

2 small cacti

2 small ammo boxes

2 large ammo boxes