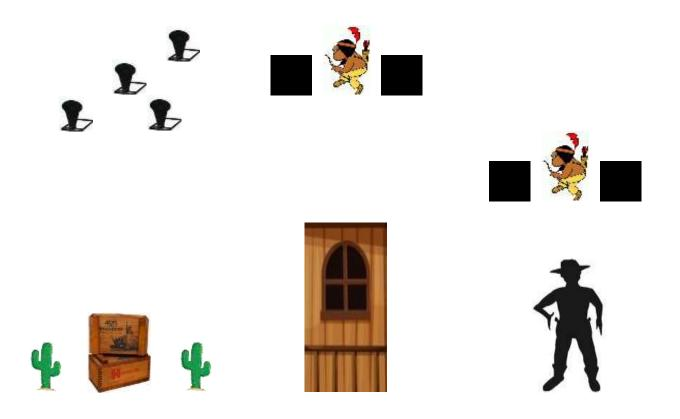
Pistols – 10 rds. holstered

Rifle – 10 rds. in window Shotgun – 4+ on ammo box

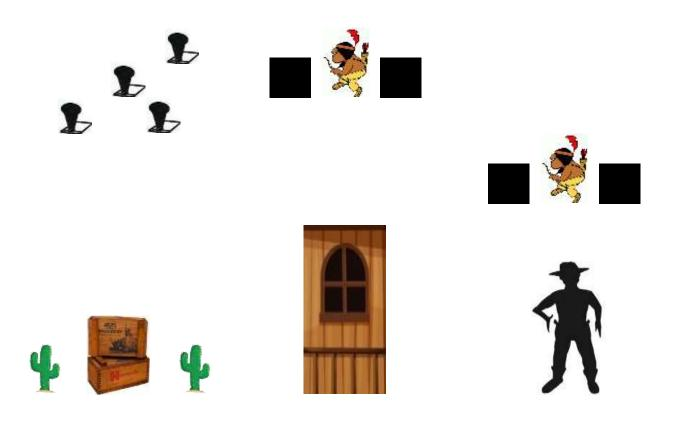
Shooter begins behind ammo boxes with shotgun in both hands. The line is, "Injuns!" ATB, with shotgun knock 'em down. Restage. Move to window. With rifle engage the center target with 4 rds. then double tap sweep targets from either end. Restage. Move past cowboy. Repeat rifle instructions with pistols. Holster pistols.



Pistols – 10 rds. holstered

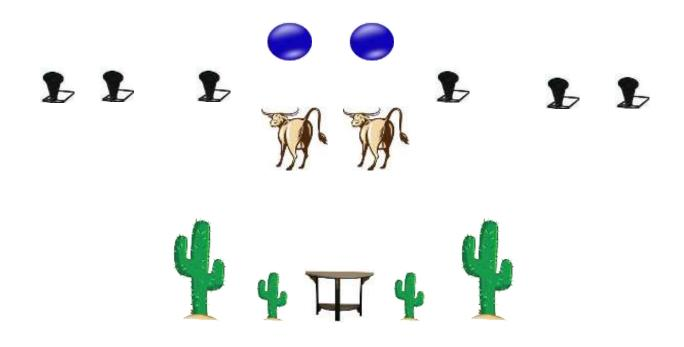
Rifle – 10rds. in window Shotgun – 4+ rds. on ammo boxes

Shooter starts to right of cowboy, hands at Texas surrender. The line is, "**Robbers!**" ATB, engage pistol targets, double tapping the outside targets, double tap the center target, then double tap the outside targets again. Holster pistols. Move to ammo boxes. With shotgun knock 'em down. Restage. Move to window. With rifle repeat pistol instructions.

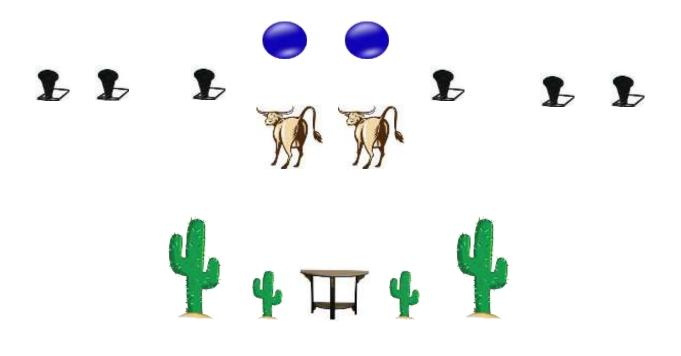


Pistols – 10 rds. on table Rifle – 10 rds. on table Shotgun – 4+ on ammo boxes

Shooter starts to left of cactus, shotgun at Port Arms. The line is. "**More Injuns!**" ATB, with shotgun engage the 2 poppers. PMF. With safe shotgun move to the right of opposite cactus. With shotgun knock 'em down. Only 2. Move to table. With shotgun engage remaining poppers. PMF. Restage. With rifle engage targets, with 1 rd. each on the front targets, triple tap the upper targets, then single tap the front targets. Restage. With pistols alternate on the lower targets 1-1-3-3-1-1. Holster pistols.



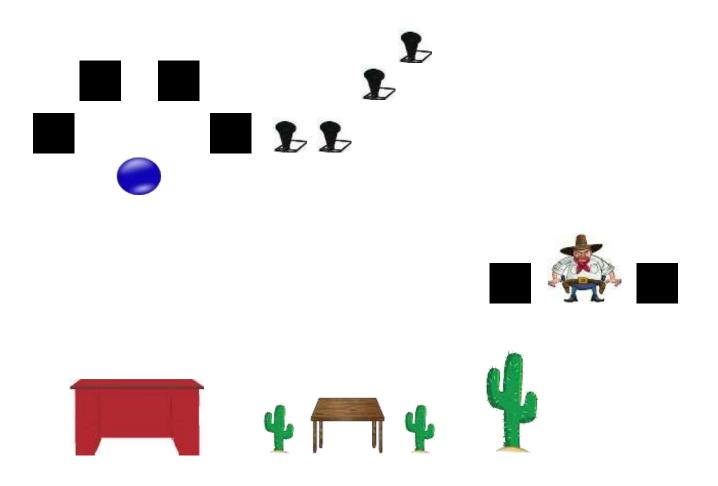
Pistols – 10 rds. holstered Rifle – 10 rds. on table Shotgun – 2+ on table Shooter starts behind table, hands on ammo. The line is, "**More robbers!**" ATB, with rifle engage upper targets with an alternating 4-3-2-1 regressive sweep. Restage. With pistols engage the lower targets with the same 4-3-2-1 regressive sweep. Holster. With shotgun knock down the 2 poppers. Note: The 4 outside (wide) shotgun targets are no shoot targets on this stage.



Pistols – 10 rds. holstered

Rifle – 10 rds. on left table Shotgun – 4+ rds. on right table


Shooter starts behind left table, hands on rifle, not holding rifle. The line is, **"Lock her up!"** ATB, With rifle put 2rds. on the five rifle targets starting an ending on the circle. Restage. Move to the right table. With shotgun knock 'em down. Restage. Move to the right of the large cactus. With pistols engage targets with a double tap Nevada sweep starting on the center target. Holster pistols.



Pistols - 10 rds. holstered

Rifle – 10 rds. on the left table Rifle – 4+ rds. on the right table

Shooter starts behind the right table, hands on ammo. The line is, **"The Russians did it!"** ATB, with shotgun knock 'em down. Restage. Move to the left table. With rifle, stating and ending on the circle, single tap alternate between the circle and the other four targets for 9 rds. Restage. Move to the right side of the large cactus. With 1st pistol engage either the left or right pair of targets with a Dang-It-Dan sweep. (1-2-1-1) Holster. With 2nd pistol repeat instructions on the opposite pair of targets. Holster. REMEMBER: **Only load 9 in the rifle!**



Stages 1 & 2

Steel - 3 white uprights 3 red uprights 4 large squares 2 Indians 4 poppers 8 bases

Stages 3 & 4

Steel - 2 double black uprights 2 red uprights

- 2 large circles
- 2 bull's butts
- 6 poppers
- 8 bases

<u>Stages – 5 & 6</u>

Steel - 1 short red upright

- 2 white uprights
- 2 blue uprights
- 3 red uprights
- 6 large squares
- 1 large circle
- 1 cowboy
- 4 poppers
- 11 bases

- Props 1 façade 1 small ammo box 1 large ammo box 2 small cacti
 - 1 stand up cowboy
- Props 1 half moon table 2 large cacti 2 small cacti

- Props 1 red table
 - 1 small white table (white trailer)
 - 1 large cactus
 - 2 small cacti