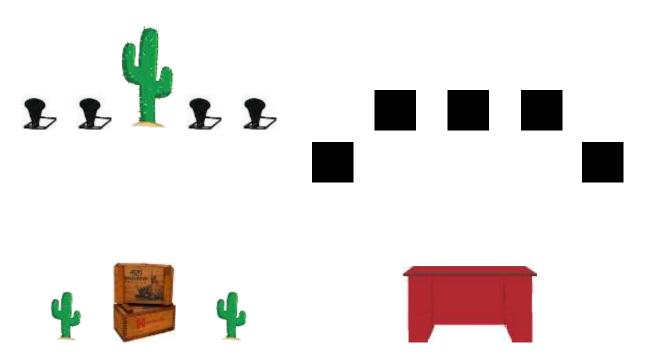
Pistols – 10 rds. holstered Rifle – 10 rds. on table Shotgun – 4+ on ammo boxes

Shooting order: any order (4 options)

Shooter starts behind ammo boxes or table, hands on hat. Say a line. ATB,

Rifle and pistols – from behind table, engage targets with 4 rds. each. Holster pistols. Restage rifle. If first, move to ammo boxes.

Shotgun – from behind ammo boxes, engage targets. PMF. Restage safely. If first, move to table. Shotgun can be taken to the red table.



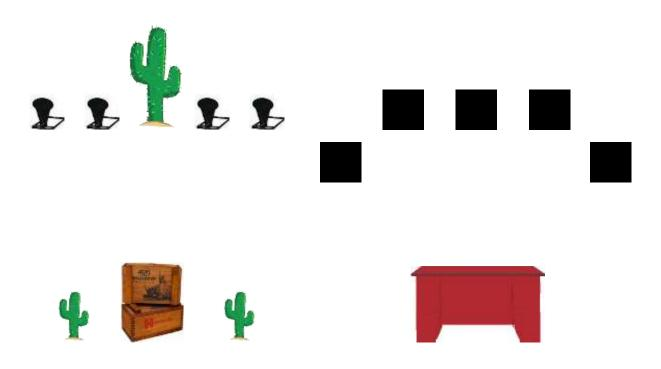
Pistols – 10 rds. holstered Rifle – 10 rds. on table Shotgun – 4+ rds. on ammo boxes

Shooting order: rifle, pistols, shotgun or pistols, rifle, shotgun

Shooter starts behind table, hands at sides. Say a line. ATB,

Rifle and pistols – from behind table, engage targets with a double-tap pendulum sweep. Holster pistols. Restage rifle. Move to ammo boxes.

Shotgun – from behind ammo boxes, engage poppers alternating from one side of the cactus to the other. Knock'em down.



Pistols – 10 rds. holstered Rifle – 10 rds. + 1 on table Shotgun – 4+ on horse

Shooting order: any order (4 options)

Shooter starts beside horse or behind table, hands at full surrender. Say a line. ATB,

Rifle and pistols – from behind table, engage rifle/pistol targets 1,2,3,4,5,6 from either direction. Shooter may reload at any time after the beep. Holster pistols. Restage rifle. If first, move to horse.

Shotgun – from beside horse, knock'em down.




Pistols – 10 rds. holstered Rifle – 10 rds. on table Shotgun – 4+ on horse

Shooting order: Shotgun, rifle, pistols or shotgun, pistols, rifle

Shooter starts beside horse, hands on ammo. Say a line. ATB, with shotgun engage poppers. Knock'em down. Restage. Move to table.

Pistols – engage the 2 lower, outside targets with a 2,3,5 Kansas City sweep. Holster pistols.

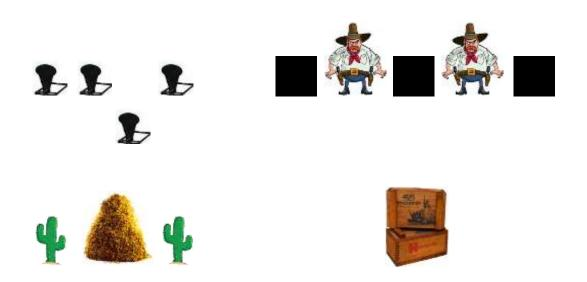
Rifle – Engage the upper 4 targets with 3 rds. on an inner target, single-tap sweep the targets from either end, then triple-tap the other inner target. Restage.



Pistols – 10 rds. holstered Rifle – 9 rds. on ammo boxes Shotgun – 4+ on on haystack

Shooting order: shotgun, pistols, rifle

Shooter starts behind haystack, finger tips on forehead, as if massaging a headache. Say a line. ATB, with shotgun engage poppers. PMF. Move to ammo boxes. With first pistol, engage the small cowboys with one round each and the center target with 3 rds. in that order. Holster pistol. With second pistol, engage the two outside targets, alternating for 5 rds. Holster. With rifle, triple-tap sweep the three large targets from either direction.



Stages 1 & 2

Steel – 3 white uprights 2 short red uprights 5 large squares 4 poppers 8 bases

Stages 3 & 4

Steel – 5 blue uprights

- 2 red uprights
- 4 stars
- 2 large circles
- 4 poppers
- 6 bases

Stage 5

Steel – 3 white uprights 2 short red uprights 2 small cacti 2 small cowboys 3 large squares 1 haystack table 4 poppers 7 bases

- Props 1 small ammo box 1 large ammo box 1 red table 2 small cacti 1 large cactus
- Props 1 half-moon table 1 horse

Props – 1 small ammo box 1 large ammo box